









## ultra

# ultra

Ultra is a modular entrance panel, available with **2-wire or ViP** technology, which adapts to all installation requirements.

The modular nature of Ultra allows the user to create an external unit to reflect his/her own image, that is capable of adapting to **all requirements**, from individual homes to large residential complexes. The Touchscreen, Keypad (which can be used to make calls as well as enter classic lock-release codes) and Digital Directory versions provide ideal solutions for easy navigation of complexes encompassing hundreds of apartments. 100% Italian-designed, simple and modern, Ultra is today's entrance panel of the future: one of the products that best expresses Comelit's attitude, encompassing constant research, pushing beyond our own limits and striving for constant improvement.





## WIDE-ANGLE CAMERA

up to 160x90° and 2 MP resolution, for perfect vision



#### **IP65**

for the utmost resistance to atmospheric agents, chemical corrosion and UV rays



#### **VIP OR 2-WIRE**

**C**P (2)

depending on your requirements



#### IK08

to cushion any kind of impact



#### **ENERGY SAVING**

to safeguard our environment



## FLUSH- OR SURFACE-MOUNTED

to fully adapt to site aesthetics



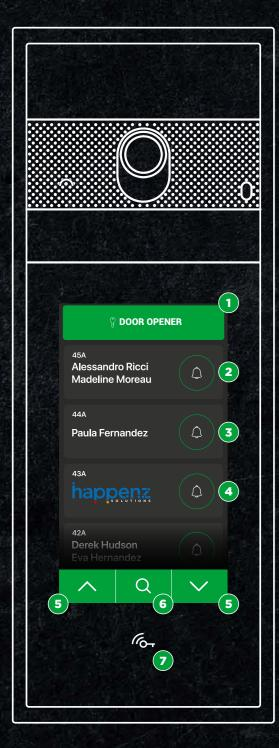
## **BLUETOOTH PROGRAMMING**

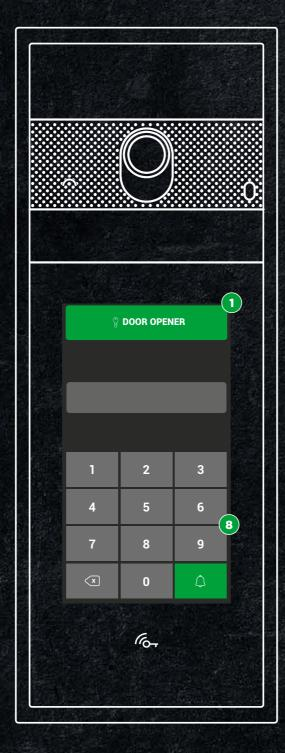
via app or computer



#### **DUAL SPEAKER**

for improved audio performance



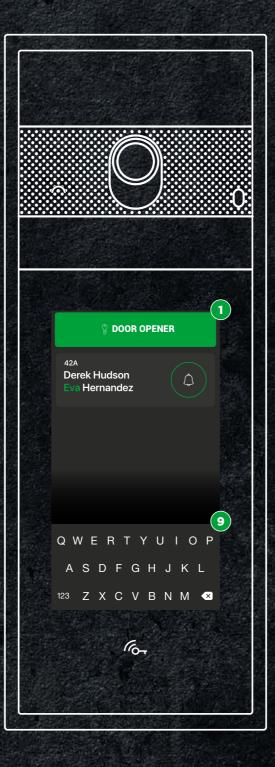


#### NAME DIRECTORY

In this mode, Ultra can be used to search for a user simply by using a finger to scroll up or down the screen as if it was a smartphone, or by skipping entire pages using the green arrows.

#### **DIRECT CALL**

In this mode, which often comes with information forms, simply enter the code for the desired user to start the call.



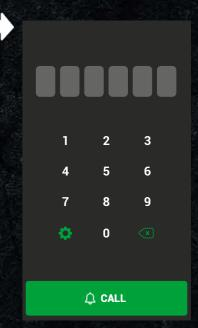
#### **NAME SEARCH**

The name search can be set as a call mode or reached through the magnifying glass in directory mode. Simply enter a name - or part of it - to view the corresponding digital button.

## **3 CALL MODES**

With Ultra, we really have thought of everything! Three call modes or layouts designed for every requirement, programmed directly from the entrance panel to find the solution most suited to the site.

Button for opening the screen used to enter the personal code



- 2 Digital button with dual names
- 3 Digital button with single name
- 4 Digital button with logo
- 5 Arrows for scrolling through the directory
- 6 Magnifying glass for search via keypad
- 7 Symbol for RFID keys
- 8 Number keypad for user code
- 9 Keypad for user search



## THE COMPACT CHOICE

Ultra is also available in a **Digital Directory** version with 3.5" colour display and **backlit mechanical buttons**. It can store up to 1500 names, with the option of **customising buttons** to make searching quicker or to categorise professionals such as doctors or lawyers.


The Digital Directory module works alone and in conjunction with other modules, such as the Number Keypad (which can be used to call the desired internal unit and to open the door using a secret code) or the modules used to read keys and proximity cards.

- 1 Physical buttons
- 2 Scrolling directory with buttons
- 3 Call in progress screen
- 4 Search users by alphabetic order
- 5 Search by building
- 6 Lock-release code\*
- 7 Opening with proximity reader\*\*

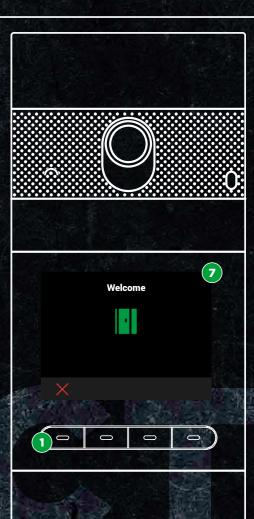
















## THE SMARTEST KEYPAD THERE'S EVER BEEN

The innovative module with **number keypad** can be used to enter classic **lock-release codes** and to **make calls** using a code, thereby minimising the number of modules required and consequently limiting costs.

It works in stand-alone mode for the opening of access points, whether paired with just the audio or audio-video module, or with other modules such as the digital directory or proximity reader modules, or in addition to the classic button keypad.




- Button for lock-release function
- 2 Button for call function
- 3 Proximity reader




- 4 Digital directory
- 5 Classic buttons
- 6 Audio/Video module

1	2	3
4	5	6
7	8	9
©	0	٥













- The Audio/Video module can read the QR code
- The Keypad (like the touchscreen module) can be used to enter the temporary lock-release code
- 3 Button that activates the QR code scanner







**NUMERIC CODE** 







## **TEMPORARY CODES**

Are you waiting for guests to arrive, and you don't want them ringing the doorbell one after another? Are you away and unable to answer the dog sitter? Generate temporary access codes\* for your visitors!

These codes may be classic numeric codes, which can be entered using

the touchscreen entrance panel or the keypad, or QR codes which can be scanned directly by the camera on the audio/video module.

They may be enabled for recurring access, or limited to a specific time window, such as the guests of a B&B, for example.



CONTACT YOUR LOCAL COMELIT SALES REPRESENTATIVE!



ALWAY S

https://pro.comelitgroup.com/commercial-network





Via Don Arrigoni 5 24020 Rovetta S. Lorenzo BG Italy email: export.department@comelit.it









04A

-

on are the property of their respec derived from the images are pure

The brands and trade names ci

Alessan Madelin

05A **Hans Sc** 

Paula Fe

<sub>06A</sub> Lisa Van

Kenneth

07A

